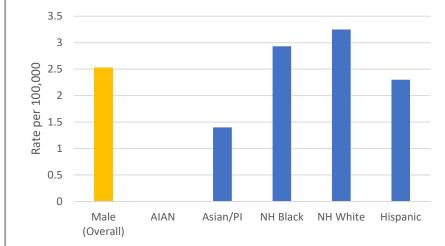
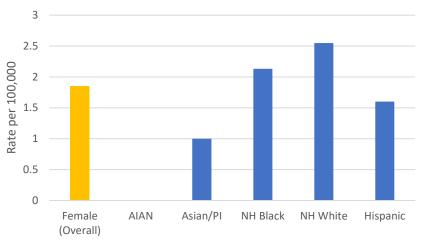
Hodgkin's lymphoma Rates, for Male and Female, by Race/Ethnicity, in COH Catchment

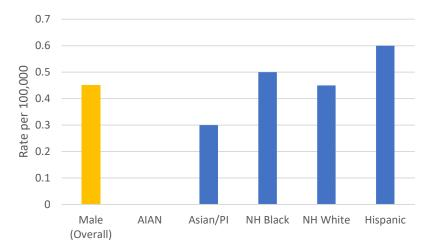
Hodgkin's lymphoma **Incidence** Rate for **Male**, by Race/Ethnicity, in City of Hope Catchment



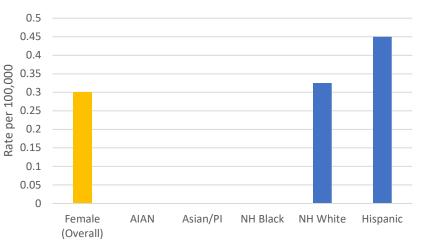
Hodgkin's lymphoma **Incidence** Rate for **Female**, by Race/Ethnicity, in City of Hope Catchment



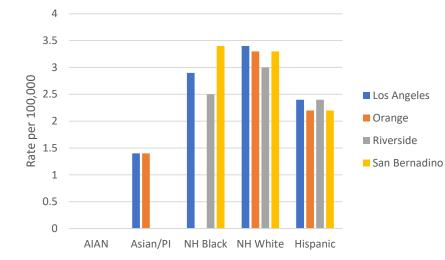
Hodgkin's lymphoma **Mortality** Rate for **Male**, by Race/Ethnicity, in City of Hope Catchment



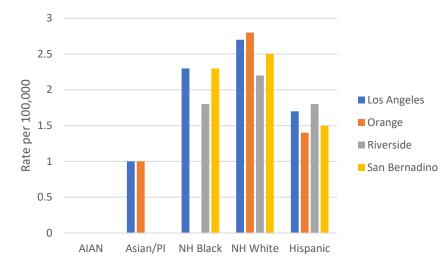
Hodgkin's lymphoma **Mortality** Rate for **Female**, by Race/Ethnicity, in City of Hope Catchment



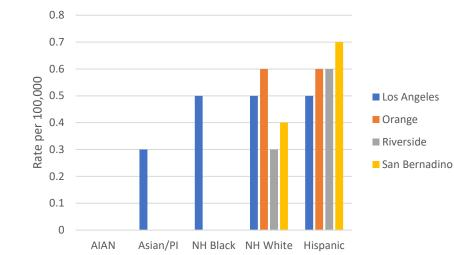
Hodgkin's lymphoma Rates, for Male and Female, by Race/Ethnicity, by COH Catchment Counties Hodgkin's lymphoma **Incidence** Rate for **Male**, by Race/Ethnicity, in 4 Counties



Hodgkin's lymphoma **Incidence** Rate for **Female**, by Race/Ethnicity, in 4 Counties



Hodgkin's lymphoma **Mortality** Rate for **Male**, by Race/Ethnicity, in 4 Counties



Hodgkin's lymphoma **Mortality** Rate for **Female**, by Race/Ethnicity, in 4 Counties

