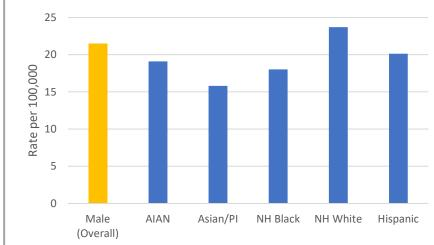
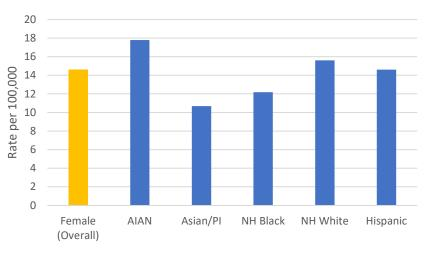
non-Hodgkin's lymphoma Rates, for Male and Female, by Race/Ethnicity, in COH Catchment

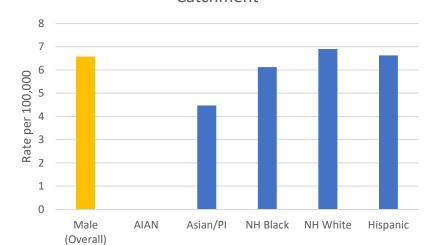
non-Hodgkin's lymphoma **Incidence** Rate for **Male**, by Race/Ethnicity, in City of Hope Catchment



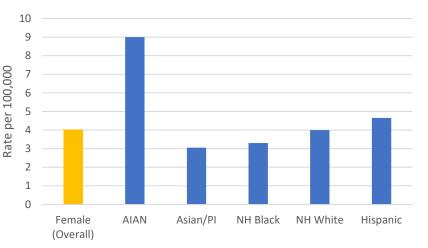
non-Hodgkin's lymphoma **Incidence** Rate for **Female**, by Race/Ethnicity, in City of Hope Catchment



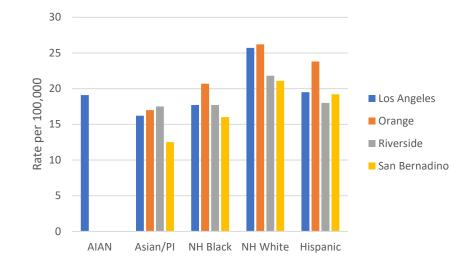
non-Hodgkin's lymphoma **Mortality** Rate for **Male**, by Race/Ethnicity, in City of Hope Catchment



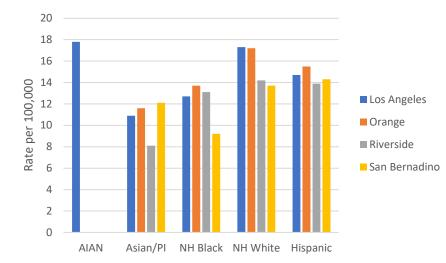
non-Hodgkin's lymphoma **Mortality** Rate for **Female**, by Race/Ethnicity, in City of Hope Catchment



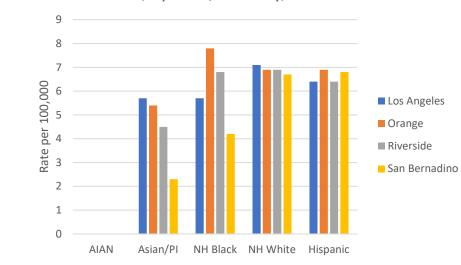
non-Hodgkin's lymphoma Rates, for Male and Female, by Race/Ethnicity, by COH Catchment Counties non-Hodgkin's lymphoma **Incidence** Rate for **Male**, by Race/Ethnicity, in 4 Counties



non-Hodgkin's lymphoma **Incidence** Rate for **Female**, by Race/Ethnicity, in 4 Counties



non-Hodgkin's lymphoma **Mortality** Rate for **Male**, by Race/Ethnicity, in 4 Counties



non-Hodgkin's lymphoma **Mortality** Rate for **Female**, by Race/Ethnicity, in 4 Counties

